

OLD BEXLEY CE PRIMARY SCHOOL

Love God + Love Each Other + Love Learning

Year 2 Transition 2023/24

Ms Wheble Head of Year

Meet the Year 2 Teachers







What this meeting will cover...

- The Year 2 building
- Dropping off and picking up
- Appointments with teachers
- The school day
- Expectations
- Homework
- Reading
- Writing
- Maths
- P.E.

The Year 2 Building

- 'New' classrooms at the front of the school
- Shared communal area between classrooms
- Separate boys and girls toilets in communal area next to classrooms
- All classes have their own set of coat pegs inside the classroom due to limited space in classrooms, please only use book bags for belongings (no huge rucksacks please)!
- All classes have same resources available to children

Dropping off and picking up

- Children will go straight to their classrooms when they arrive at school between 8.30am and 8.50am.
- End of day collection is at 3.25pm via the outside classroom door

Appointments with teachers

- Call the office to arrange a meeting with your child's teacher or arrange a meeting for another time when you see the class teacher.
- Can the Head of Year help?
 - Ms Wheble will be in school Monday Friday

The School Day

- Every morning we teach:
 - Phonics and/or Spelling
 - English
 - Maths
- Every afternoon we teach:
 - Guided Reading
 - RE, Science, Computing, PE, PSHE, History, Geography, Art & DT
- Children have a morning play time at 10.40 for 15 minutes, lunch at 12pm until 1pm and an afternoon play time at 2.00pm for 15 minutes.

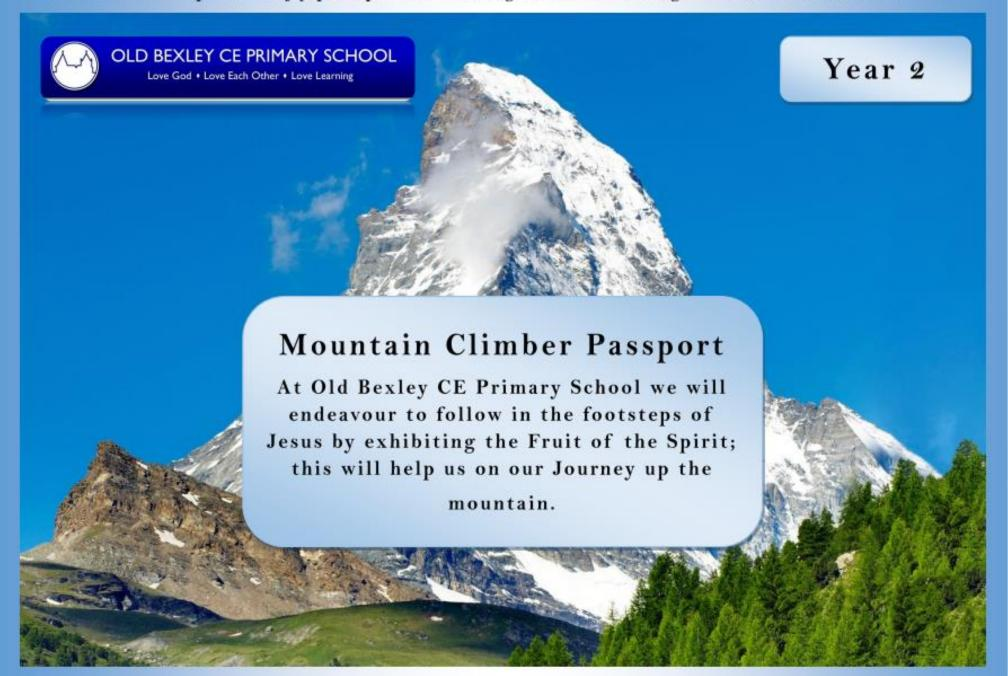
Topic-focused lesson taught at least once weekly but also incorporated in other areas of the curriculum due to it's cross-curricular approach.

GEOGRAPHY

- Autumn 1: What is an Island?
- Spring 1: Where in the world?
- Summer 1: Hot or Cold

HISTORY

- Autumn 2: Why do we commemorate?
- Spring 2: The Great Fire of London
- Summer 2: Florence Nightingale & Mary Seacole



LOVE is at the heart of our school where all are welcome.

JOY is the feeling of deep happiness.

PEACE is knowing how to find your quiet place inside.

PATIENCE is the ability to remain calm when it is difficult and tricky.

GOODNESS is being honest and fair and making the choice to do the right thing. FAITHFULNESS is showing constant support

showing constant support and loyalty, whilst remaining true to your own thoughts and feelings.

GENTLENESS is listening to others and showing respect. SELF-CONTROL is taking responsibility for yourself and your actions. KINDNESS is showing that you care about others.

This certificate is presented to

for exhibiting the Fruit of the Spirit as they follow in the footsteps of Jesus, as they climb their own mountain.

















Expectations

Our <u>key aim</u> for the year is to encourage and support the children in becoming <u>independent learners</u>. We need your help to encourage this.

Your child needs to independently:

- Hand in letters from home
- Change their reading books
- Be responsible for their uniform e.g. doing up their laces.
- Also please ensure all clothes are labelled.

Homework

- Weekly homework (uploaded to Google Classroom on Friday at 3:30pm, due in the following Thursday):
 - Reading (at least three times a week)
 - Spellings Common Exception Words
 - Maths (consolidating weekly learning)
 - English task (consolidating weekly learning)
 - Topic grid

Reading

What can I do to help?

One of your main goals when reading is to get your child more actively engaged and get them thinking beyond the text.

Listen to your child read their book from school and read to them or allow them to listen to an audio story.

Record any reading with your child in their Reading Record. It is very important that we maintain a two-way dialogue with parents about your **child's reading**.

Please do not use your child's reading record as a means of communication with staff. If you have any concerns please follow the Appointments with Teachers guidance.

Writing

Handwriting

- Hold pencil correctly.
- Writing is legible.
- All letters and digits are consistently formed and of the correct size, orientation and relationship to one another.
- Spacing is appropriate to the size of letters.
- Some letters are joined correctly, according to the school's handwriting approach.

Writing

Grammar – (1 lesson)

Grammar is at the centre of both our spoken and written communications, and allows us to be clearly understood by others. Using grammar poorly can result in messages being unclear, which affects our ability to communicate, and can hinder relationship building – an important skill for young children to develop. Using grammar correctly, on the other hand, makes listening and reading easier for others, making communication more enjoyable, and positively impacting relationships. Grammar also enables children to expand their vocabulary as they learn more interesting ways to communicate messages and present information.

English – Power of Reading (3 lessons)

The Power of Reading is about teaching Literacy through using high quality books and creative teaching approaches (such as art and drama). This approach aims to engage and motivate children in their literacy learning. It also enables children to deepen their understanding of texts and provides a meaningful context for writing.

Creative Writing – (1 lesson)

Children have the opportunity to 'show-off' the skills learned in english and grammar lessons in a piece of creative writing. For example they might write a letter in role as a character or write a newspaper recount about the events in the text.

Writing – What can I do to help?

Handwriting – practise joins.

Composition – encourage your child to edit their work after writing. Looking for any errors in spelling, punctuation or grammar.

Punctuation and grammar – encourage your child to extend their sentences by adding more information.

Spelling – encourage your child to learn their spellings each week. Ensure that they understand what the word means and can orally compose a sentence using that word.

Maths – What can I do to help?

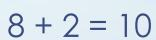
Count & order numbers up to 100

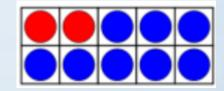
Read & write numbers up to 100

Number bonds to 20 - A number bond is a pair of numbers that always add together to make another, larger, number. Children are introduced to this concept through number bonds to 10: 0 + 10, 1 + 9, 2 + 8, 3 + 7, 4 + 6, and 5 + 5.

Times Tables (2s, 5s and 10s) - ensure counting in 2s begins with concrete manipulatives such as shoes, socks, hands etc before moving on to using counters or other manipulatives.

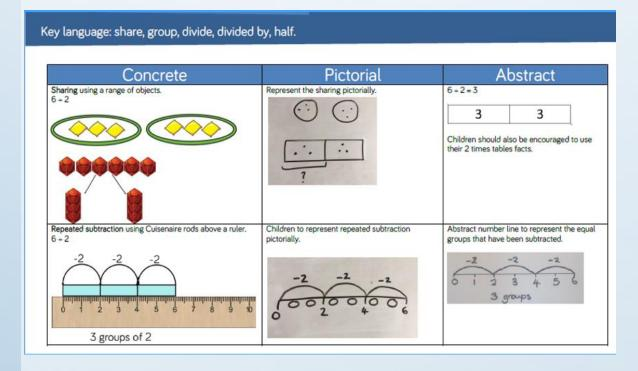
Homework – this will help children consolidate their learning.

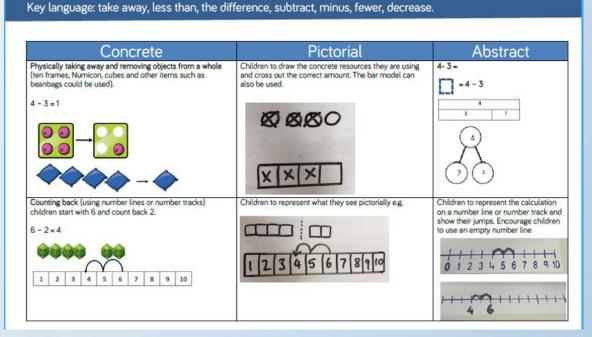






Maths Need help? Look at the calculation policy on the website...





Maths
Need help?
Modelled examples are on the Amadeus Youtube channel...





https://www.youtube.com/@amadeusprimaryacademiestru9797/featured

P.E.



Year 2 children will come to school in their PE kit on PE days.

Preparation, Planning and Assessment

All teachers are given PPA time which enables them to complete their duties away from the children in their care. This gives them additional time during the working week to plan, prepare lessons and carry out necessary assessments.

Please note that this subject to change

If you have any concerns or further questions then please do not hesitate to contact the school via email or phone and I will be happy to discuss these with you.

We look forward to welcoming everyone back in September.

Thank you for your time.

